


WIMBLEDON HOME WIMBLEDON HOME



had something in my head that I wanted to produce, but I couldn't find what I was looking for," she says. "In the end, Sola Kitchens actually hand-finished the oak for me so that I could get the exact shade I wanted."

Sharon's uncompromising attention to detail is on show throughout the open-plan space, and it's the small touches, like the inside of the larder cupboard, which features a mix of smoked oak and solid birch for the drawers, that really make the difference. "The contrast of woods was important because otherwise it could have looked quite dark and heavy," Sharon explains. There are more prominent features too. Sharon wanted the fireplace in the living area to be enjoyed from the kitchen, so the two-sided fire projects light and warmth in both directions.

Much thought was given to kitchen storage. Sharon worked with Pia Rosling of Sola Kitchens, flirting with ideas ranging from a run of wall cabinets to a separate composition of cabinets. She settled

same colour as the wall to create a seamless look. Even longer was spent perfecting the symmetry of the kitchen. "Sharon wanted the hob centred with the island and the tap with the ovens," explains Pia. "Achieving symmetry often proves very difficult, as to move one element directly affects others around it. It can often feel a little like playing Tetris!" Another challenge was the unsightly air-conditioning unit, but it is now neatly concealed by a bulkhead above the island from which three pendants are suspended and that has integrated spotlights to illuminate the work surface.

Getting the right balance between the kitchen, the dining area and the living area was crucial to the success of this space. "I think it's important to look at the whole picture and think about how you will live in it, work in it and entertain in it," says Sharon. "At one point, we were struggling because the kitchen was getting too big and taking up too much of the space, so we had to draw it back, and then it got too small! It's really important to find a happy medium."

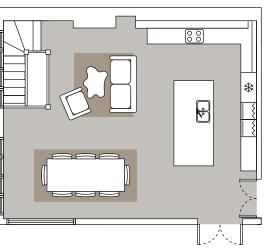


Opening pages (p144-145): A few well-chosen items, confidently placed, define the kitchen, dining and sitting areas. White is then used to tie them together, creating a light and fresh space that'll be easy to adapt in the future.

Left: The limed oak floor that greets guests in the spacious entrance hall is exchanged for large-format porcelain tiles on entry to the kitchen. These were chosen for their hardwearing qualities and natural stone look.


**Below:** The dining table is deliberately positioned to draw the eye out into the garden, while a large rug demarcates the dining area.

**Opposite page:** The grey walls add colour to the all-white scheme and create a wrap-around effect that visually separates the kitchen from the rest of the room.





WIMBLEDON HOME WIMBLEDON HOME



"In the end, Sola Kitchens actually hand-finished the oak for me so that I could get the exact shade I wanted."

Above: The double doors out to the hall are painted in the same colour as the walls so that they blend into the background and become part of the space.



Above: The family room is in the basement and is Below: The beauty of this larder cupboard is that accessed via a small flight of stairs in the corner of the room. A glass balustrade makes sure that the view of the garden remains unobstructed.

everything is easy to access. Small spotlights illuminate the contents so it can be used as prep space as well



**148** KITCHENS BEDROOMS & BATHROOMS KITCHENS BEDROOMS & BATHROOMS 149





## Kitchen designer Pia Rosling of Sola Kitchens says...

Which element took up the majority of the budget?

Our client wanted her kitchen splashback to make a statement and, with it covering the entirety of one wall, it consumed a sizeable amount of the total budget. We considered a wide variety of materials ranging from glass to sintered surfaces before settling on a beautiful composite called Ariel Nebula by Caesarstone. This composite surface not only complements the tones in the grey veneers used elsewhere in the kitchen but is also available in jumbo-sized slabs, which allowed us to cover the whole wall.



When working on a project where symmetry is crucial, begin the process by considering the elements that are less flexible in where they can be located. For instance, fireplaces, doorways and windows are usually permanent fixtures, so think about them first. Next, think about where appliances can be positioned and finally cabinetry can be designed to bring it all together neatly.

Were there any major U-turns during the project?

Initially, there was a skylight where the extractor housing is located, and the cooking area and sink were both on the island. We had also planned a TV and shelving unit to bridge the gap between the kitchen and living area. The skylight was then removed, which changed the design to the one seen here.

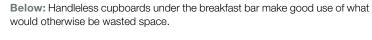


**Above:** Patio doors let in daylight all year round and, on warmer days, blur the line between inside and out.

Opposite page, top: The curves of the velvet sofa are echoed in the polished stainless-steel coffee table (both by Eichholtz). The rug is used to anchor the living area in the large space.



**Below:** Sola Kitchens solved the problem of accessing this corner cabinet with a pull-out kidney-shaped shelving system.







150 KITCHENS BEDROOMS ( BATHROOMS 151



# **Source**Book.

# **DESIGN**

**Kitchen** Pia Rosling of Sola Kitchens (020 3405 6799 or www.solakitchens.com)

**Interior designer** Sharon Scott of Indigo Scott (020 8772 0747 or www.indigoscott.com)

### **KITCHEN**

Cabinetry Form 2 range, Sola Kitchens, as before

**Appliances** Single ovens, steam oven and built-in coffee machine, Miele (0330 160 6600 or www.miele.co.uk)

**Tap** Boiling-water and mixer tap, Quooker (0345 833 3555 or www.quooker.co.uk)

Sink Andano, Blanco (01923 635200 or www.blanco-germany.com/uk) Worktop Ariel Nebula, Silestone (01256 761229 or www.silestone.co.uk) Flooring Large-format stone-effect porcelain tiles, Geologica collection at

Porcelain Tiles (020 8731 6787 or www.porcelain-tiles.co.uk)

**Pendant lights** For similar try Holloways of Ludlow (020 7602 5757 or www.hollowaysofludlow.com)

**Dining table** Kensington Oval dining table, Hugo Ridge (01737 832118 or www.hugoridge.co.uk)

**Dining chairs** Eichholtz Bermuda dining chair, Hugo Ridge, as before **Barstools** For similar try Eichholtz Lancaster barstool, Hugo Ridge, as before **Sofa** Eichholtz La Perla sofa, Hugo Ridge, as before

Occasional chair Beige pinstripe easy chair, Hugo Ridge, as before Coffee table Eichholtz Sceptre coffee table, Hugo Ridge, as before Wall paint Strong White and Downpipe Grey, both Farrow & Ball (01202 876141 or www.farrow-ball.com)

#### **COST**

Kitchens from Sola Kitchens cost from £35,000